Buick Riviera 1963-1970

Under hood Cover and Insulation


SmoothHoodCoversForRestoration-3-DMoldedHoodCoversForThatCustomLook

Under Hood Covers are manufactured to cover the structural ribs on the under side of the hood surface of your vehicle to give a clean, finished look to the engine compartment.

Tough, High Temperature ABS Cover with HeatShield Insulation Panels Pre-Cut, Ready to Install Kits Mounting Pins and Illustrated Instructions included

Year, Make and Model Specific

Compare the **Insulation patterns** and images in this catalog to the under hood structure on your vehicle.





Watch our "How To" video on the Installation of a typical **Under Hood Cover and Insulation**

Go to: youtube.com/quietridesolutions

Order Online

AcoustiShield Catalog




General Motors Trademarks and Trade Dress used under license to QuietRIDE Solutions LLC.



Order Line: 888-777-3410 Tech Line: 209-942-4777 3183 Hwy 71 S, Mena, AR 71953

Buick Riviera

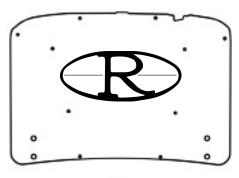
ABS Hood /Trunk Cover and AcoustiShield



1963-65 Riviera Hood Cover

1966-67 Riviera Hood Cover

1968-70 Riviera Hood Cover





1963-65 Riviera Trunk Cover

Buick Riviera

Product Application Codes and Price Sheet

Part#	Description	Price

Hood	1963-65 Buick Riviera	
BCK 6365R-CUHC	1963-1965 Buick Riviera Under Hood Cover-Smooth	224.25
BCK6365R-CUHC-G-051	1963-1965BuickRivieraUnderHoodCoverwithG-051RivieraLogo	317.40
Trunk		
BCK 6365R-CUTC	1963-1965 Buick Riviera Under Trunk Cover-Smooth	131.10
BCK6365R-CUTC-G-050	1963-1965BuickRivieraUnderTrunkCoverwithG-050RivieraScript	203.55
Hood	1966-67 Buick Riviera	
BCK 6667R-CUHC	1966-1967 Buick Riviera Under Hood Cover-Smooth	224.25
BCK6667R-CUHC-G-051	1966-1967BuickRivieraUnderHoodCoverwithG-051RivieraLogo	317.40
Hood	1968-70 Buick Riviera	
BCK 6870R-CUHC	1968-1970 Buick Riviera Under Hood Cover-Smooth	224.25
BCK6870R-CUHC-G-051	1968-1970BuickRivieraUnderHoodCoverwithG-051RivieraLogo	317.40



Product Information/Disclaimer

- •The high temp ABS material will regularly tolerate temperatures up to 250 degrees.
- •Air flow is the important factor in heat dissipation.
- •Be certain to maintain at least one inch (or more) of clearance between the surface of the under hood cover and engine components like air cleaner covers.
- •Some Steel hoods may require the drilling of hood cover mounting holes. Instructions are included in the kit.
- Hood Covers on fiberglass hoods are mounted with magnetic fasteners which are glued in place. Instructions are included in the kit.

QuietRide Solutions will not be responsible for improperly installed under hood covers.